# THE SOUTH POINT

HOLIDAYS' HOMEWORK, 2023-24 Class - III

# **English**

# Section -A (Reading Skills)

### (Let's Read, Comprehend and Answer)

- Select the Articles/ Write ups on 'Cleanliness' 'Sports' 'Food Habits' and 'Education' from the English newspaper each containing the 120-130 words. Cut the Articles and paste them in your Holidays' Homework notebook. Frame five questions on each of them and write their answers also.
- Do the Passages given on Pg. No. 76 (Ex.1), 77 (Ex-2) and 78 (Ex-3) in your Grammar book.

## Section -B (Grammar)

## (Let's Hone Grammar Skills)

Practice the exercises of the following Chapters:

Chapter- 3 (Noun, Singular and Plural)

Chapter 4 (Nouns, Gender)

# **Section B (Creative Writing Skills)**

## (Let's Compose)

- Do Ex- 9 (Picture Composition) given on Page No. 104 in your Grammar book.
- Do Page 94 (Ex.-1), 95( Ex.- 2), 96 (Ex.- 3), 98 (Ex.- 4) and 99(Ex.- 5) in your Grammar book.
- Write any 10 lines about your 'House' and your 'Mother'.

# Creativity: At a Glance

#### (Let's Exhibit Creativity)

- Make a Word Chain with the word 'Class' on A-4 size coloured sheet.
- Write any 20 Action Verbs on A4 size sheet.
- Make a Portfolio. It should be attractive.

# Section-C (Literature)

## (Let's Check Literary Flavour)

- Learn and write the exercises of Chapter 3 "Come Back, Mr. Son".
- Learn any one poem from your text book.

#### (Art-Integrated Activity)

• Select any one English Poet of Manipur and Haryana each. Paste their pictures on A-4 size sheet and write about their birth, life and works.

#### हिंदी

- 1. हिंदी पाठ्यप्स्तक फुलवारी पाठ-3 ग्दड़ी का लाल व पाठ-4 बीरबल की चत्राई अभ्यास सहित याद करें।
- 2. ज्ञानमणि हिंदी व्याकरण पाठ-2 वर्ण, वर्णमाला और व्याकरण अभ्यास सहित याद करें। पृष्ठ संख्या 95,96 पर दिए गए चित्र वर्णन को व्याकरण प्स्तक में ही पूरा करें।
- 3. अपने प्रिय खिलाड़ी का चित्र बनाइए या चिपकाइए तथा उसकी पाँच विशेषताएँ लिखें।(A4 साइज शीट पर)
- 4. अपनी प्रिय शिक्षिका के विषय में दस या पंद्रह पंक्तियाँ लिखें (A4 साइज शीट पर)
  - अनुक्रमांक 1 से 9 तक मात्राओं की घड़ी मॉडल तैयार करें।

- अन्क्रमांक 10 से 18 तक लिंग बदलो मॉडल तैयार करें।
- अन्क्रमांक 19 से 30 तक वचन बदलो मॉडल तैयार करें।
- 5. मणिपुर में खाए जाने वाले व्यंजनों के चित्र चिपकाएँ व उनके नाम लिखें (A4 साइज शीट पर)

#### **MATHEMATICS**

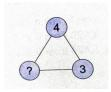
1. Learn Tables of 2 to 15.

# **Put on Your Thinking Cap**


- 1. Find the difference between the place values of two 8s in the number 8,789.
- 2. Find the difference between the place value and face value of the digit 5 in the number 4,572.
- 3. Find the number for which the following is true.
  - \* The thousand digit is 8.It is two more than the hundreds digit.
  - The hundreds digits is double the ones digit.
  - \* The ones digit is one less than the tens digit.
- 4. Find the missing digits

	Th	Н	T	0
+	4	7	5	6
	3	0	7	C
	8	6	3	4

5. The digit in (?) is greater than the other two digits. But it is less than the sum of these two digits. Find the greatest possible value of the digit.



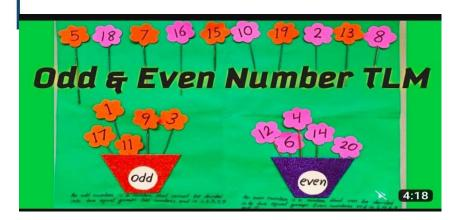
5. Fill in the missing digits.



Do these sums in a Scrap Book.

# **ACTIVITY TASK**

- > ACTIVITY 1- ODD AND EVEN POT STEPS:-
- Create two pots for Odd and Even numbers on a coloured sheet.
- Go around in your house taking number suggestions from your family members and friends. (1-200)
- Write those numbers on different coloured flowers and stick them on a thin hard surface for stability.
- > Segregate those numbers into Odd and Even and stick the flowers inside the correct pot.
- Video link for reference :
- https://www.youtube.com/watch?v=5aMiAFKL9ts



Do this activity on A3 Size Coloured Sheet.

# **ACTIVITY-2 NUMERATION**

Write down the numbers of any five vehicles you can see around and then mention their:

- (a) Number Name
- (b) Expanded Form
- (c) Increasing Order
- (d) Decreasing Order
- (e) Biggest Number
- (f) Smallest Number

Do this activity in a Scrap Book.

#### **EVS**

- Make a Scrap Book and do the following:
- Write 3 safety rules (each) you follow at
  - a) Home
  - b) While boarding bus
  - c) School
  - d) While playing
  - e) on road
- Paste any 5 traffic signals you see while travelling on road.
- Make a Hut (Kutcha House) using matchsticks or ice-cream sticks.
- Do written practice of questions and answers of Ch-1 'A Healthy and A safe 'Me' and Ch-2 My Home, My Family and My Neighbourhood

# Computer

# **Read Chapters:**

Chapter 3: 'Word 2021- An Introduction', Chapter 4: 'Editing text in Word 2021'

Write Questions and Answers of Chapters in rough notebook

Chapter 3: Word 2021- 'An Introduction'

**Learn Chapters:** 

Chapter 2: 'Windows 11- An Introduction' Chpater3: 'Word 2021- An Introduction'

# **Assignment**

#### For Roll No 1 to 15:

Make a Chart (Yellow Colour) on 5 INPUT DEVICES with pictures.

## For Roll No 16 to 35:

Make a Chart (White Colour) on 5 OUTPUT DEVICES with pictures.

# **General Knowledge**

• Make a collage on Historical Monuments of India on A-4 size sheet.

#### **ART**

- Make any one item using clay.
- Complete assignment level 3